

pubs.acs.org/est



Disproportionately High Contributions of 60 Year Old Weapons-¹³⁷Cs Explain the Persistence of Radioactive Contamination in Bavarian Wild Boars

Felix Stäger, Dorian Zok, Anna-Katharina Schiller, Bin Feng,* and Georg Steinhauser*



Abstract: Radionuclides released from nuclear accidents of explosions pose long-term threats to ecosystem health. A prominent example is wild boar contamination in central Europe, which is notorious for its persistently high ¹³⁷Cs levels. However, without reliable source identification, the origin of this decades old problem has been uncertain. Here, we target radiocesium contamination in wild boars from Bavaria. Our samples (2019–2021) range from 370 to 15,000 Bq·kg⁻¹ ¹³⁷Cs, thus exceeding the regulatory limits (600 Bq· kg⁻¹) by a factor of up to 25. Using an emerging nuclear forensic fingerprint, ¹³⁵Cs/¹³⁷Cs, we distinguished various radiocesium source legacies in their source composition. All samples exhibit signatures of mixing of Chornobyl and nuclear weapons fallout, with ¹³⁵Cs/¹³⁷Cs ratios ranging from 0.67 to 1.97. Although Chornobyl has been widely believed to be the prime source of ¹³⁷Cs in wild boars, we find that "old" ¹³⁷Cs from weapons fallout significantly contributes to



the total level (10-68%) in those specimens that exceeded the regulatory limit. In some cases, weapons-¹³⁷Cs alone can lead to exceedances of the regulatory limit, especially in samples with a relatively low total ¹³⁷Cs level. Our findings demonstrate that the superposition of older and newer legacies of ¹³⁷Cs can vastly surpass the impact of any singular yet dominant source and thus highlight the critical role of historical releases of ¹³⁷Cs in current environmental pollution challenges.

KEYWORDS: cesium isotopes, environmental radioactivity, wild boar, nuclear forensics, contaminant persistence

INTRODUCTION

In the face of climate change, nuclear energy is experiencing a renaissance as a low-carbon option to feed humanity's hunger for energy.¹ However, the release of radionuclides into the environment from nuclear accidents or nuclear weapons fallout poses potential threats to public health and societies and economic activities as some radionuclides are capable of persistently contaminating the food chain, resulting in widespread and long-term risk of radiation exposure.^{2,3} The fission product cesium-137 (¹³⁷Cs, half-life $T_{1/2} = 30.08$ y) is a prominent example of such contaminants as it is ubiquitously present in the environment. It originates from the fallout of atmospheric nuclear explosions from the mid-20th century (weapons-137Cs) and nuclear accidents, most prominently the Chornobyl⁴ and Fukushima^{5,6} nuclear accidents (reactor-¹³⁷Cs). For safety regulations, many countries have employed strict regulatory limits for ¹³⁷Cs levels in general food products (e.g., EU < 600 $Bq \cdot kg^{-1}$ and Japan: <100 Bq· kg⁻¹).⁷ However, although routine radiation surveillance provides essential quantitative information on ¹³⁷Cs contamination levels, the attribution of a contamination to its origins remains poorly understood as the ubiquitous weapons-¹³⁷Cs cannot be distinguished from any reactor-¹³⁷Cs. This analytical

challenge impedes the comprehensive understanding of the origin of environmental ¹³⁷Cs contamination, which is a critical prerequisite for a quantitative assessment of the responsibilities for certain ¹³⁷Cs legacies and the establishment of more targeted strategies for environmental remediation and protection. More than ever, with threats of nuclear strikes or accidental releases in the course of the Russo-Ukrainian war, it is now imperative to be able to identify the source of any release of ¹³⁷Cs and evaluate their environmental consequences.

While isotopic signatures of actinides (e.g., uranium and plutonium) have been used successfully to distinguish the contributions between various sources,^{8,9} radiocesium isotopic fingerprints have not yet been applied routinely for source identification. Cesium-135 is an ideal and long-lived candidate $(T_{1/2} = 2.3 \text{ My})$ after a release, better suited than fast-fading

Received:May 10, 2023Revised:July 31, 2023Accepted:August 1, 2023

In the second se

 134 Cs ($T_{1/2}$ = 2.07 y). Also, the production mechanism of 135 Cs provides more detailed information on the nuclear origin of a contamination, which hence allows attribution of a radiocesium contamination to its source via its distinct ¹³⁵Cs/¹³⁷Cs ratio. Its mother nuclide (135Xe) has a large cross-section for thermal neutron capture, resulting in suppressed onset of ¹³⁵Cs under the high neutron flux density of a reactor core.¹⁰ By contrast, despite the intense but short neutron flux at the moment of a nuclear explosion, ¹³⁵Xe mostly "survives" the explosion because most primary fission products of the 135 isobar are ¹³⁵Te and ¹³⁵I, which have yet to decay to ¹³⁵Xe.¹¹ A nuclear explosion hence yields a relatively high ¹³⁵Cs/¹³⁷Cs ratio, whereas a reactor yields a low ratio. Nowadays, analytical protocols for commercial triple quadrupole inductively coupled plasma mass spectrometry (ICP-QQQ-MS) as well as thermal ionization mass spectrometry (TIMS) are available for the precise determination of $^{135}Cs/^{137}Cs$, thus allowing the application of the ¹³⁵Cs/¹³⁷Cs ratio as an isotopic fingerprint in nuclear forensics and environmental tracing studies.¹²⁻¹⁹ In any case, the application of $^{135}Cs/^{137}Cs$ as a forensic fingerprint is still far from routine as it requires meticulous chemical separation and sophisticated analytical procedures.

Bavaria, southeastern Germany, is notorious for its heavy ¹³⁷Cs contamination following the Chornobyl nuclear accident.²⁰ It was reported that ¹³⁷Cs inventory in surface soil ranged from 10^2 to 10^5 Bq·m⁻² in April 1986 [data from the Federal Office for Radiation Protection (BfS), Germany]. As a potent accumulator of ¹³⁷Cs,^{21,22} regional wild boars (Sus scrofa) were subsequently contaminated, and the ¹³⁷Cs activity concentrations in their meat exceeded the regulatory limit by approximately 1-2 orders of magnitude. However, unlike most forest species, which initially also exhibited high ¹³⁷Cs contamination in their bodies followed by a decline with time (i.e., a short ecological half-life),^{23,24} ¹³⁷Cs levels in wild boars have not shown a significant decline trend since 1986.^{20,25} In certain locations and instances, the decline in contamination levels is even slower than the physical half-life of ¹³⁷Cs.²⁶ This phenomenon has been termed "wild boar paradox" and is generally attributed to the ingestion of ¹³⁷Cs accumulating hypogeous fungi (e.g., deer truffle, *Elaphomyces*) by wild boars.^{27,28} Depending on the soil composition, especially clay mineral content,²⁹ these underground mushrooms are a critical repository of the downward migrating ¹³⁷Cs. They are one major food item for wild boars, particularly during winter when food on the surface is scarce.³⁰ However, due to the lack of convincing evidence for identifying the sources of ¹³⁷Cs, the origins of the persistent contamination in wild boars remains unclear.

Here, we analyzed the ¹³⁷Cs activities together with ¹³⁵Cs/¹³⁷Cs ratios in wild boar meat samples, collected from 11 Bavarian districts during 2019–2021. Reporting the largest environmental sample set of ¹³⁵Cs/¹³⁷Cs to date (n = 48), we undertook a critical comparison with the published values and validated the feasibility of utilizing ¹³⁵Cs/¹³⁷Cs for source identification. Using a mixing model, we estimated the contribution of weapons-¹³⁷Cs and reactor-¹³⁷Cs, which not only deepens our understanding of the "wild boar paradox" but may also allow a future location-specific prediction of the evolution of the ¹³⁷Cs contamination in wild boars with time. Lastly, our method can be applied for the traceability of ¹³⁷Cs in any environmental samples in the future.

MATERIALS AND METHODS

Study Regions. Samples of wild boar meat were collected from forested regions of 11 Bavarian districts in southern Germany (Figure 1). At the end of 1984, global ¹³⁷Cs fallout

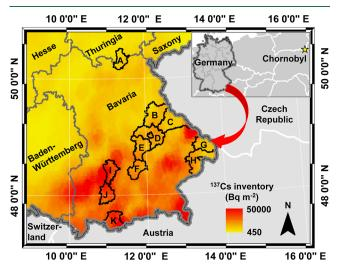


Figure 1. Study regions (districts) in Bavaria. (A) Kronach; (B) Schwandorf; (C) Cham; (D) Regensburg; (E) Kelheim; (F) Freising; (G) Freyung-Grafenau; (H) Passau; (I) Aichach; (J) Landsberg; and (K) Garmisch-Partenkirchen. The ¹³⁷Cs inventory information (Bq· m^{-2}) has been derived from the Federal Office for Radiation Protection (BfS), in which the ¹³⁷Cs deposition is corrected to 1986.

due to atmospheric nuclear explosions led to local 137 Cs deposition of about 10^3 Bq·m⁻².³¹ However, in 1986, considerable additional ¹³⁷Cs fallout from the Chornobyl nuclear accident was deposited on the ground in Bavaria after a long-distance atmospheric dispersion, although the study area is located approximately 1300 km away from the accident site. The input of Chornobyl-¹³⁷Cs immediately increased regional ¹³⁷Cs inventories to 0.5-50 kBq·m⁻² (reference year: 1986; resolution: 8×8 km; source: BfS). Additionally, the local alpine, pedological, and climatic characteristics created a favorable condition for slow ¹³⁷Cs downward migration in the terrestrial environments. For instance, the topsoil classification map created by the Federal Institute for Geosciences and Natural Resources (BGR) showed that clay silt, sandy clay, loamy sand, and loam are the major topsoil textures in the investigated regions.³² It is well-known that Cs⁺ ions are strongly bound to the soil's clay and fine silt fraction, thus preventing rapid vertical migration.³³ In addition, the historical data recorded by Germany's national meteorological stations showed that the annual average local rainfall generally varied from about 630 to 1211 mm (median: 776 mm) in the period from 2006 to 2017.³⁴ In comparison to the rest of Germany, Southern Bavaria experiences relatively high precipitation rates (>1000 mm) due to the proximity to the Alps. This also caused increased wet deposition (washout of particles) after Chornobyl as well as during global fallout, resulting in a gradual increase of the radiocesium inventory from north to south.

Sample Collection. Wild boars are traditional game animals in Bavaria. The meat of wild boars (Figure S1 in part 1 of the Supporting Information) was sampled by local Bavarian hunters between fall 2019 and spring 2020, as well as in early 2021. At each site, the fresh muscle samples from

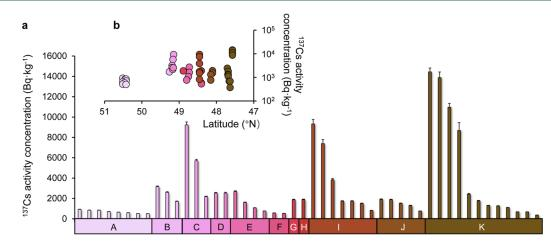


Figure 2. ¹³⁷Cs contamination in wild boars. (a) Fresh weight ¹³⁷Cs activity concentrations ($Bq\cdot kg^{-1}$) in wild boar meat collected from 11 districts in Bavaria; all measured ¹³⁷Cs corrected to the sampling day; the error bar reflects the uncertainty by gamma spectrometry (k = 1). (b) Spatial distribution between the measured ¹³⁷Cs activity concentrations ($Bq\cdot kg^{-1}$) and their corresponding latitude (°N). Study regions: (A) Kronach; (B) Schwandorf; (C) Cham; (D) Regensburg; (E) Kelheim; (F) Freising; (G) Freyung-Grafenau; (H) Passau; (I) Aichach; (J) Landsberg; and (K) Garmisch-Partenkirchen.

targeted wild boar were separated, frozen, and transported to Leibniz University, Hannover, after hunting. Most hunters submitted tongue tissue as an easily available type of tissue with high contamination levels.³⁵ In our laboratory, the wild boar muscle samples were thawed at room temperature and then cut into smaller pieces (diameter < 2 cm), while ensuring complete removal of any foreign matrix. In our analytical protocol, briefly, the samples were first dried at 110 °C for 24 h and then heated to 420 °C for 36 h in an oven for final ashing. After necessary cooling, the ashed samples were separately transferred to sealed containers for further storage.

Reference Materials and Reagents. Two IAEA reference materials, IAEA-330 (spinach) and IAEA-372 (grass), originating from Polessko, Kyiv, Ukraine, were used for verifying the measured ${}^{135}Cs/{}^{137}Cs$ ratio in our laboratory. The "Mixed nuclide solution 7601" from Eckert & Ziegler Nuclitec GmbH was applied for calibrating the counting efficiency of the specific geometry in γ -ray spectrometry for 137 Cs determination. Merck Millipore Milli-Q water (18.2 M Ω · cm) and guaranteed grade regents, including HNO₃ (69%, Carl Roth), HCl (37%, Carl Roth), and NH₃ (20%, Carl Roth), were used to prepare solutions, which were then utilized in sample digestion and radiochemical analysis. Ammonium molybdophosphate powder [AMP, $H_{12}Mo_{12}N_{3}O_{40}P \cdot x H_{2}O \ (x \approx 3), ACS > 95\%$] purchased from Alfa Aesar was used for the Cs extraction. To remove the potentially interfering elements from the ashed samples, Dowex 1-X8 (100-200 mesh) anion exchange resin purchased from Alfa Aesar and the cation exchange resin AG 50 W-X8 (100-200 mesh) from BioRad Laboratories, Inc. were prepared for sample purification.

¹³⁷Cs Activity Measurement. The ashed sample was homogenized and filled into a plastic container for γ -ray measurement. The sample's ¹³⁷Cs activity was measured by a high-purity germanium (HPGe) gamma detector, using the 661.7 keV γ -peak. Gamma ray efficiency calibration was performed using Eckert & Ziegler's certified "Mixed nuclide solution 7601." The detector has a counting volume of 131 cm³ with a relative detection efficiency of 28% and a resolution of 1.9 keV at the 1332 keV ⁶⁰Co γ -ray peak. The software Genie 2000 was used for evaluating the γ -ray spectra of each sample. Based on the calibration files prepared in our laboratory, the measured data were corrected with the counting geometry and energy. Gamma-ray self-attenuation was corrected by using the "top-down method" (see part 2 of the <u>Supporting Information</u>). Besides, a physical decay correction was also performed for all measured data to the sampling day.

Analysis of the ¹³⁵Cs/¹³⁷Cs Ratio in Ashed Samples. The analysis protocol established by Zok et al.¹¹ was used in this section, which mainly encompasses three steps: (I) cesium extraction; (II) cesium purification; and (III) ¹³⁵Cs/¹³⁷Cs ratio determination by ICP-QQQ-MS. The detailed process is described in part 3 of the Supporting Information (Table S1). In part 4 of the Supporting Information, the amounts of reference samples (IAEA-330 and IAEA-372) used for the analysis are listed (Table S2), and the cross-comparison of ¹³⁵Cs/¹³⁷Cs ratios in reference materials with published values^{11,17,36–39} (QA/QC) is described (Tables S3 and S4 and Figure S2).

Statistical Analysis. "Median \pm standard deviation" is used for the description of the data distribution. Spearman correlation analysis and linear regression analysis were used to quantitatively study the relationship between variables and ¹³⁷Cs data. One-way analysis of variance (ANOVA) was applied to evaluate the difference between significant differences in ¹³⁷Cs activity concentration and ¹³⁵Cs/¹³⁷Cs among wild boar characteristics groups. All the statistical analysis was implemented in SPSS v.22.

RESULTS AND DISCUSSION

¹³⁷Cs Contamination in Bavarian Wild Boar. The detailed information about sampling and the measured results are summarized in Tables S5 and S6 in part 5 of the Supporting Information. Overall, the fresh weight activity concentration of ¹³⁷Cs in wild boar meat collected from 11 Bavarian districts varied between 0.37 and 14 kBq·kg⁻¹ (Figure 2a), with a median of 1.7 kBq kg⁻¹ (SD: 3.5 kBq·kg⁻¹, n = 48), in which about 88% of measured data were above the regulatory limit according to German law and all data exceeded the Japanese limit. In addition, a spatial heterogeneity of ¹³⁷Cs contamination levels was observed between various Bavarian

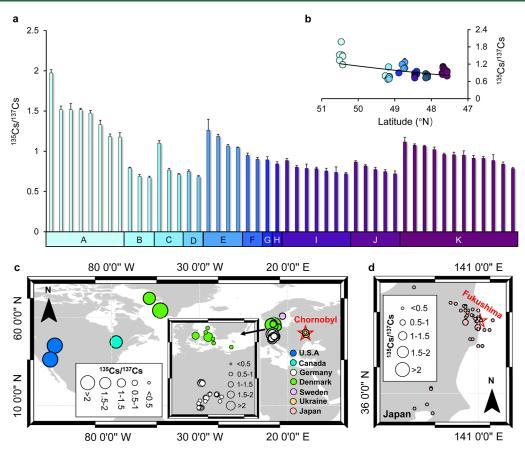


Figure 3. Distribution of ¹³⁵Cs/¹³⁷Cs ratios in the environment. (a) General profiles of ¹³⁵Cs/¹³⁷Cs ratios in wild boar meat collected from Bavaria, the error bar is the measured uncertainty given by ICP-QQQ-MS (k = 1). (b) Spatial distribution between the measured ¹³⁵Cs/¹³⁷Cs ratio and their corresponding latitude (°N). Comparison of ¹³⁵Cs/¹³⁷Cs ratios in environmental samples reported in Europe and North America (c), as well as Japan (d). The red stars in the map represent the two regions that experienced serious nuclear accidents (i.e., Chornobyl, Ukraine and Fukushima, Japan). All the data were decay-corrected to March 11, 2011. Study regions: (A) Kronach; (B) Schwandorf; (C) Cham; (D) Regensburg; (E) Kelheim; (F) Freising; (G) Freyung-Grafenau; (H) Passau; (I) Aichach; (J) Landsberg; and (K) Garmisch-Partenkirchen.

districts, with the range of coefficients of variation (CVs) from 23 to 113% (excluding regions with a sample size < 3). In the Garmisch-Partenkirchen region (region K, southern Bavaria), we observed minimum and maximum ¹³⁷Cs levels in wild boars with the widest range (14 kBq·kg⁻¹) and the highest CV (115%, n = 12). In northern Bavaria (Kronach, region A), we found a relatively narrow ¹³⁷Cs variability (0.50–0.92 kBq·kg⁻¹, n = 8) and the lowest ¹³⁷Cs contamination (0.67 ± 0.16 kBq·kg⁻¹). By contrast, region C (Cham, eastern Bavaria) contributed the heaviest ¹³⁷Cs levels in this study (5.70 \pm 3.53 kBq·kg⁻¹, n = 3). From a temporal perspective, hardly any significant decline trend can be found in ¹³⁷Cs activity concentrations between our samples (2019-2021) and the historical record of ¹³⁷Cs contamination in wild boar during similar seasons since 2001 (Figures S3 and S4, part 6 of the Supporting Information), which is consistent with the observation of persistent ¹³⁷Cs contamination in wild boars from Austria.²⁵ To explore the potential sources responsible for the persistent ¹³⁷Cs contamination in wild boars, we compared measured ¹³⁷Cs with the inventories in the study regions. With negligible contributions from Fukushima,⁴⁰ we considered reactor-¹³⁷Cs from Chornobyl and weapons-¹³⁷Cs as the major sources in Bavaria. For weapons-137Cs, the cessation of atmospheric tests resulted in no noteworthy new weapons-¹³⁷Cs fallout after the last test in 1980. Nowadays, the baseline of airborne 137 Cs (<10 μ Bq·m⁻³ in Germany)

contributes insignificantly to the relatively high inventory in soil^{40,41} and consequently in wild boars. Considering that the above-mentioned contamination level is orders of magnitude greater than the ¹³⁷Cs inventories reported in less contaminated regions,^{41,42} it suggests a substantial impact of Chornobyl-¹³⁷Cs on the Bavarian ecosystem. This is consistent with reports of Chornobyl-¹³⁷Cs dominating the total ¹³⁷Cs inventory in Austria by 90%.⁴³ Besides, we found notable geographical differences in ¹³⁷Cs inventories among investigated districts with a declining trend from south to north (r =-0.93, P < 0.01). Moreover, these inhomogeneous ¹³⁷Cs spatial patterns are also discovered in any specific district with a range of CVs from 12% (Freising, region E) to 63% (Cham, region C). However, a simple regression analysis showed no latitudinal pattern for ¹³⁷Cs levels in wild boars and no obvious correlation between the 137Cs activity concentrations and topsoil inventories (Figure 2b). This phenomenon was also reported in ¹³⁷Cs contaminations in American honey⁴⁴ as well as Japanese wild boars.⁴⁵ We therefore suggest that due to various factors, such as animal mobility, activity inventory in soil, soil type,^{20,46} land use (e.g., agricultural soil vs forest soil),^{6,47} animal access to agricultural areas with lower ¹³⁷Cs levels in crops than in wild plants or mushrooms growing in forests,²⁰ heterogeneity of deposition, season of sampling,³⁰ etc.,⁴⁸ no simple model can correlate topsoil ¹³⁷Cs inventories and the resulting activity concentration in the animal tissue.

¹³⁵Cs/¹³⁷Cs Ratio Profile and ¹³⁷Cs Source Identification. For a convenient comparison, all ratios were corrected to March 11, 2011, which is the date of the last major radiocesium source affecting the environment (Fukushima nuclear accident). We propose this date as the reference for decay correction in $\frac{135}{Cs}/\frac{137}{Cs}$ studies. The measured ¹³⁵Cs/¹³⁷Cs ratios ranged from 0.67 to 1.97 (Figure 3a and Table S5, 0.90 ± 0.28), with the highest ratio found in the northern region (Kronach, region A) and the lowest ratio from the central part of Bavaria (Schwandorf, region B). Similarly, like the radiocesium inventory in Bavaria decreasing from south to north, there is a pronounced geographical pattern in 135 Cs/ 137 Cs ratios, in which the latitude-dependent decline is confirmed (Figure 3b, $R^2 = 0.35$, P < 0.01, n = 48), whereas a relatively poor significant correlation between the topsoil ¹³⁷Cs inventories and ${}^{135}Cs/{}^{137}Cs$ ratios ($R^2 = 0.18$, P < 0.01) is apparent. Unlike the measured ¹³⁷Cs activity concentrations, the ¹³⁵Cs/¹³⁷Cs ratio's variability is relatively narrow, with the CV varying from 4 to 24% (median: 9%). More interestingly, correlation analysis showed a significant positive relationship between the ¹³⁵Cs/¹³⁷Cs ratio's CV and topsoil ¹³⁷Cs inventories' CV in these regions ($R^2 = 0.69$, P < 0.01, n =8), suggesting the dependence of ${}^{135}Cs/{}^{137}Cs$ ratios' difference on the non-uniform spatial distribution of topsoil ¹³⁷Cs inventories. Considering that such non-uniform patterns are typically attributed to the deposition of Chornobyl-137Cs, we here used the map of Chornobyl-derived ¹³⁷Cs from Meusburger et al.49 and found a significant heterogeneity in Chornobyl-derived ¹³⁷Cs in our study regions, with the CV ranging from 48 to 105%. The great variability of the 135 Cs/ 137 Cs ratios in this study is thus thought to reflect the variable contributions of ¹³⁷Cs sources in Bavaria.

To better apply the measured ¹³⁵Cs/¹³⁷Cs ratios for the discrimination of the two radiocesium sources, we systematically compared our values with all reported $^{135}Cs/^{137}Cs$ ratios over the last decades (part 7 of the Supporting Information, Tables S7-S9, excluding any IAEA reference materials) and plotted the measured value with their locations, as shown in Figure 3c,d. It can be seen that the ¹³⁵Cs/¹³⁷Cs ratios obtained from countries that experienced major nuclear accidents (i.e., Ukraine and Japan, range: 0.31-0.73, 0.37 ± 0.08 , n = 72) are much lower with a narrow range than those obtained from regions far away from any locations with releases from nuclear accidents (e.g., USA,⁵⁰ Canada,⁵¹ and Greenland,⁵² range: 1.21-2.84, 1.89 ± 0.50 , n = 9). By contrast, the ¹³⁵Cs/¹³⁷Cs ratios in samples from other European countries (e.g., Germany,¹¹ Denmark,⁵² and Sweden⁵²) were in between the fingerprint signature of weapons-¹³⁷Cs and reactor-¹³⁷Cs (range: 0.54-2.18, 0.95 ± 0.30 , n = 57), thus indicating mixing. In the case of the present study, there is a significant gap in the range of ${}^{135}Cs/{}^{137}Cs$ ratios between the minimum value (0.67) and the maximum value (1.97) measured in Bavarian wild boars. This inconsistency may be explained by the uptake of radiocesium from mixed sources.

The ¹³⁵Cs/¹³⁷Cs ratio in different countries may be affected by the weapons' and test's characteristics (type, yield, and distance between the sampling location and ground zero).^{11,50,53} For instance, the median ratio in the USA (2.21 \pm 0.40, n = 3) is about 41% higher than that in Canada (1.57 \pm 0.30, n = 4). Therefore, we here adopted the ratio obtained from the historical human lung tissue (Vienna)^{11,54} as the ¹³⁵Cs/¹³⁷Cs fingerprint for central Europe, which likely represents the integral signature in a European setting. These samples were collected in the 1960s, so its ¹³⁵Cs/¹³⁷Cs ratio is only governed by weapons fallout (1.99 \pm 0.19, n = 5). In this scenario, the higher ¹³⁵Cs/¹³⁷Cs ratios observed in Kronach (region A, 1.50 \pm 0.25, n = 8), compared to that in other regions, and the relatively low ¹³⁷Cs contamination in wild boars together suggest that, here, Chornobyl-¹³⁷Cs was not the dominant source in this region. By contrast, some regions have high ¹³⁷Cs contamination and a relatively low mean ¹³⁵Cs/¹³⁷Cs ratio, such as Cham (region C, ratio range: 0.77 \pm 0.21, n = 3), which implies that Chornobyl-¹³⁷Cs mostly accounts for the local ¹³⁷Cs contamination. To better display the spatial distribution of ¹³⁵Cs/¹³⁷Cs ratios in the study area, we plotted the measured values on the ¹³⁷Cs deposition map derived from BfS data (Figure S5 in part 8 of the Supporting Information).

Mixed Legacy ¹³⁷Cs from Global Fallout and Chornobyl Nuclear Accident. Considering that the ¹³⁵Cs/¹³⁷Cs ratios observed in wild boars are negatively related to the amount of Chornobyl-¹³⁷Cs ingested from their habitat, we expected that there would be a negative relationship between the ¹³⁷Cs activity concentrations and ¹³⁵Cs/¹³⁷Cs ratios in samples collected from Bavaria. To validate this idea, we applied the regression analysis for two arrays, and as expected, we found a negative correlation (Figure 4, P < 0.01).

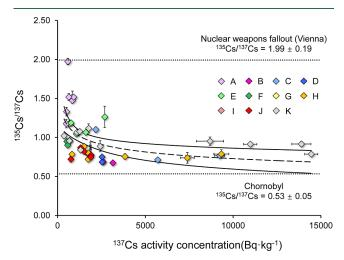


Figure 4. General relationship between the measured ¹³⁷Cs activity concentrations and ¹³⁵Cs/¹³⁷Cs ratios in wild boar meat from Bavaria. The error bars are the measured uncertainty of the ¹³⁷Cs activity concentration and ¹³⁵Cs/¹³⁷Cs ratio. The solid line in is the 95% confidential interval of the fitting curve (dashed line). The dotted lines represent the ¹³⁵Cs/¹³⁷Cs ratio in the signature of weapons fallout (1.99 ± 0.19) and nuclear accident (0.53 ± 0.05).

However, the ¹³⁵Cs/¹³⁷Cs ratios estimated by the fitting curve do not match the measured value in most cases, and the R^2 is only about 0.25. Metabolic variabilities may explain why certain specimens of wild boars may accumulate or maintain ¹³⁷Cs levels more efficiently than others, whereas the ¹³⁵Cs/¹³⁷Cs ratio will be unaffected, leading to such a mismatch between the ¹³⁷Cs activity concentration and the ratio. Nevertheless, statistical analysis showed no significant difference in either the ¹³⁷Cs activity concentration or the ¹³⁵Cs/¹³⁷Cs ratio among our wild boars' characteristics (see Figure S6 in part 9 of the Supporting Information).

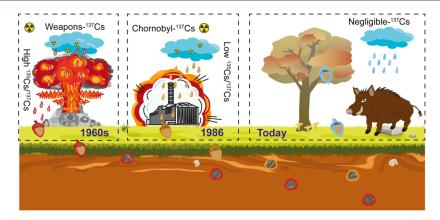


Figure 5. Conceptual mechanism diagram of different ¹³⁷Cs sources mixed and ingested by wild boar. The red, orange, and blue boundaries for items are for the weapons-¹³⁷Cs, Chornobyl-¹³⁷Cs, and ¹³⁷Cs-free sources, respectively. Attribution: one graphic in this diagram was designed by Macrovector—Freepik.com. Two graphics were adapted from the Media Library of University of Maryland Center for Environmental Science. Reprinted or adapted with permission under a Creative Commons CC BY-SA 4.0 license from Tracey Saxby, Integration and Application Network (http://ian.umces.edu/media-library). Copyright 2005 and 2011, respectively.

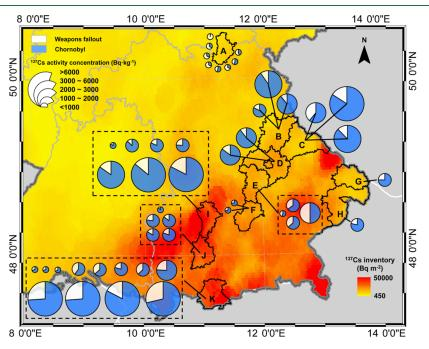


Figure 6. ¹³⁷Cs activity concentrations in wild boars and their contributions from weapons fallout and the Chornobyl nuclear accident. The light yellow and blue are the contribution percentages of weapons-¹³⁷Cs and Chornobyl-¹³⁷Cs, respectively. The ¹³⁷Cs inventory information ($Bq \cdot m^{-2}$) has been derived from BfS (¹³⁷Cs deposition is decay-corrected to 1986).

It is well-known from Chornobyl and Fukushima that topsoil ¹³⁷Cs is rapidly adsorbed onto (clay) minerals and gradually migrates vertically, ^{33,55} until it reaches further potential accumulators such as underground fungi.²⁷ The global fallout from atmospheric nuclear explosions peaked in 1964, more than 20 years prior to Chornobyl's fallout. Due to the time span between both events, the actual ¹³⁷Cs inventory in greater soil depths differs from that in the topsoil across the regions. Moreover, the availability of ¹³⁷Cs in subterranean species (e.g., fungi) may further amplify the differences in the spatial pattern of ¹³⁷Cs as its downward migration rate and accumulation process varies with the local environmental conditions, such as the increased likelihood for precipitation in the alpine regions of Southern Bavaria. Thus, another interpretation for the poor correlation between ¹³⁷Cs activity concentrations and ¹³⁵Cs/¹³⁷Cs ratios is that the regional

difference in ¹³⁷Cs availability complicates the correlation of two variables using a single model. In other words, different contribution percentages of two independent ¹³⁷Cs sources may result in identical ¹³⁷Cs contamination levels, thus weakening the explanation of the observed phenomenon using a single regression model. This hypothesis has been tested in Figure S7 (part 10 of the Supporting Information) where significant differences in the relationship between ¹³⁷Cs levels and ¹³⁵Cs/¹³⁷Cs ratios (sample size ≥ 2) were observed in the studied regions.

Application of the ¹³⁵Cs/¹³⁷Cs Ratio for Source Contribution Estimation. We propose that two ¹³⁷Cs sources (nuclear weapons fallout and Chornobyl) have mixed in the Bavarian soil, the release maxima of which were about 20–30 years apart. To visualize this mixing process more intuitively, we propose a conceptual mechanism diagram

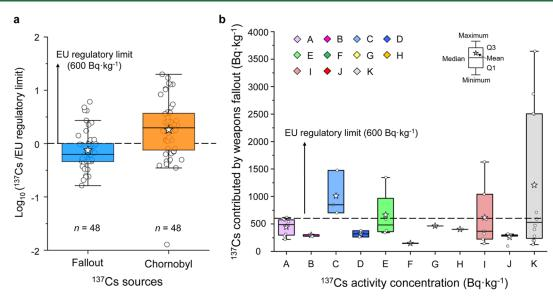


Figure 7. Weapons-¹³⁷Cs activity concentrations in wild boars. (a) General comparison between the weapons-¹³⁷Cs activity concentrations and Chornobyl-¹³⁷Cs activity concentrations (normalized to the EU regulatory limit, 600 Bq·kg⁻¹). (b) Weapons-¹³⁷Cs activity concentrations in Bavarian wild boars in various study regions. The white circles are the measured data (n = 48). Study regions: (A) Kronach; (B) Schwandorf; (C) Cham; (D) Regensburg; (E) Kelheim; (F) Freising; (G) Freyung-Grafenau; (H) Passau; (I) Aichach; (J) Landsberg; and (K) Garmisch-Partenkirchen.

(Figure 5). Up until the mid-1990s, atmospheric nuclear explosions released about 545–765 PBq ¹³⁷Cs into the upper atmosphere,¹⁴ and by stratosphere–troposphere mass exchange and atmospheric deposition, this weapons-¹³⁷Cs with a high ¹³⁵Cs/¹³⁷Cs ratio gradually reached the surface and entered the food chain. Conversely, 85 PBq ¹³⁷Cs were released by the Chornobyl nuclear accident.⁵⁶ This radiocesium with a low ¹³⁵Cs/¹³⁷Cs ratio dispersed across Europe and deposited especially in Alpine regions, resulting in the mixing of two sources.⁵⁷ While the deposition conditions of the two radiocesium releases depended on local weather and microclimate conditions (e.g., precipitation), downward migration in the pedosphere depends on the biogeochemical system's complexity (e.g., presence of fungi58), resulting in significant regional differences in ¹³⁷Cs migration, mixture, and accumulation. The situation for wild boars is further complicated by their mobility, which allows them to cover areas with higher and lower contamination, possibly with a variable mixing degree. Instead of focusing on food sources (e.g., fungi), it hence appears more practical to focus on the actual, integral contamination in the wild boar itself as it represents the final outcome of an equation with virtually countless factors (season, food sources, regional cesium availability, soil properties, animal mobility, etc.).

Here, we applied a binary mixing model for evaluating the contributions of weapons-¹³⁷Cs and Chornobyl-¹³⁷Cs in wild boars using the characteristic ¹³⁵Cs/¹³⁷Cs ratios (Table S7). With the signature of fallout ($R_{\rm p}$ value of 1.99) and Chornobyl ($R_{\rm c}$, value of 0.53), the cesium from fallout ($P_{\rm s}$) can be estimated by putting the measured ratio ($R_{\rm s}$) into the equation $P_{\rm s} = (R_{\rm s} - R_{\rm c})/(R_{\rm f} - R_{\rm c})$. Moreover, we plotted the ¹³⁷Cs activity concentrations and radiocesium contributions in wild boars for all samples on the basis of the ¹³⁷Cs deposition map derived from BfS (Figure 6).

The mixing model showed that the median ¹³⁷Cs contributions in boars from weapons fallout and Chornobyl are approximately 25 and 75%, respectively (see Table S10 in part 11 of the Supporting Information). Compared with the

Chornobyl-137Cs contributions in top soils estimated by plutonium isotopes (ca. 60-90%),³² although there is a good linear relationship between the two data sets (part 12 of the Supporting Information, Figure S8, $R^2 = 0.63$, P < 0.01, n =48), the predicted Chornobyl contribution percentages estimated by cesium isotopes are found slightly lower. Particularly in northern Bavaria (region A), the contributions from Chornobyl-¹³⁷Cs are significantly lower than in the rest of Bavaria (range: 1-56%, median: 34%), but the ¹³⁷Cs contamination level in wild boars still exceeds the regulatory limit in 62.5%. Although it is still debated whether or not the persistent ¹³⁷Cs contamination in Bavarian boars spanning decades has its roots in fungal species, we can now present isotopic evidence that the atmospheric weapons fallout that has been residing in our environment for more than 60 years is still affecting radioactive contamination levels in wild boars. More unexpectedly, in Cham (region C), Kelheim (region E), and Garmisch-Partenkirchen (region K), we found that about 40-50% of ¹³⁷Cs contamination in some wild boar samples originated from the weapons fallout. Therefore, our findings provided visual evidence for the interpretation that persistent ¹³⁷Cs contamination in Bavarian wild boars is also related to the six decades old global weapons fallout in our ecosystem.

Disproportionate Contributions of ¹³⁷**Cs from Weap-ons Fallout.** In order to further evaluate the weapons-¹³⁷Cs contribution to the radioactive contamination in Bavarian wild boars, we calculated the weapons-¹³⁷Cs activity concentration by using the estimated contribution percentage and the total ¹³⁷Cs concentration (Table S10). As shown in Figure 7a, although Chornobyl-¹³⁷Cs remains the overall more significant contributor to wild boar contamination, about 25% of wild boar samples exhibit such significant contributions from weapons-¹³⁷Cs that the fraction of weapons-¹³⁷Cs alone is high enough to exceed the European regulatory limit (600 Bq·kg⁻¹). Spatially, these samples originated from regions A (n = 1), C (n = 3), E (n = 1), I (n = 2), and K (n = 5), respectively (Figure 7b). Further analysis suggests that high weapons-¹³⁷Cs

activity concentration occur in certain regions where the total contamination level of boars is very high (>5000 Bq \cdot kg⁻¹), with the relative contribution of weapons-¹³⁷Cs between 12% (region C) and 29% (region K). On the other hand, a similar pattern is observed via an alternative pathway in certain regions where the total contamination level is relatively low (<3000 $Bq \cdot kg^{-1}$) but the relative contribution of weapons-¹³⁷Cs is high (e.g., $\sim 67\%$ in region A or $\sim 50\%$ in region E). In any case, no assumptions about the contribution of old weapons-¹³⁷Cs should be made just by a given ¹³⁷Cs deposition. For example, both of the above patterns were observed in region K, where the ¹³⁷Cs deposition exceeds 30,000 Bq·m⁻². In contrast, the contribution of weapons-137Cs to the total activity concentration was found to be below 20% in region B with a relatively low ¹³⁷Cs deposition inventory (~9000 Bq·m⁻²). We suggest that this phenomenon may be caused by a certain randomness in the food selection and uptake of ¹³⁷Cs by wild boars since regional ¹³⁷Cs availability and environmental factors can generate multiple combinations of the two ¹³⁷Cs legacies. Despite great challenges in revealing a detailed picture of the persistently high ¹³⁷Cs contamination in Bavarian wild boars, our findings demonstrate that the six decades old weapons-¹³⁷Cs alone is still capable of yielding significant contamination levels that exceed the regulatory limit in wild boars today. Therefore, for the scientific community of radioecology, the disproportionate weapons-¹³⁷Cs contribution may provide new insights into the use of effective half-lives to describe ¹³⁷Cs behavior in the terrestrial environment as the value is also governed by the various ¹³⁷Cs legacy sources and their mixing process in the region.

■ IMPLICATIONS AND PERSPECTIVES

Our work reveals deeper insights into the notorious radiocesium contamination in Bavarian wild boars beyond the total radionuclide quantification only. Using ¹³⁵Cs/¹³⁷Cs as a direct isotopic fingerprint, we were able to show that the mixed ¹³⁷Cs legacy from Chornobyl and nuclear weapons fallout is responsible for the persistence of high contamination levels. With the effective half-lives of ¹³⁷Cs in wild boars being longer than the physical half-life of ¹³⁷Cs, this phenomenon sometimes must have appeared like a violation of the law of radioactive decay. By implementation of a mixing model, our findings demonstrate that weapons-¹³⁷Cs contributed between 12 and 68% in those samples that exceeded the regulatory limit. The unusually high levels in wild boars not only legitimate rigid regulatory control for human food safety, they are partly (21% of samples) also above the conservative screening benchmark levels (i.e., 10 μ Gy·h⁻¹) for boars themselves.²¹

Although the weapons-¹³⁷Cs has resided in the environment for at least 60 years (i.e., two physical half-lives of ¹³⁷Cs) and its contribution as a pollutant of central Europe has generally been regarded as negligible compared to that of Chornobyl, our work provides the forensic evidence showing that this underestimated ¹³⁷Cs legacy can accumulate in certain environmental media along with more recent reactor-¹³⁷Cs releases. Both contributors form an intense ¹³⁷Cs source that exceeds the contribution from any singular, yet dominant source in the area (like Chornobyl in the case of Bavaria). This mixed source is the main supplier to wild boars in the winter season and in turn the main reason for the persistent ¹³⁷Cs contamination in Bavarian wild boars. After several singlesource studies, this is the first time that ¹³⁵Cs/¹³⁷Cs has been used to demonstrate the accumulation of radiocesium legacies from different nuclear sectors in ecosystem species and that the effects of such "superimposed" radioactive contaminations have been caught while they are transmitted through the food chain of biological communities, eventually to human consumers of game meat. The recognition of this deleterious environmental impact thus provides new insights for the radioecological research community as policy makers may need to consider a multitude of ¹³⁷Cs contributors to the total inventory in an ecosystem and take them all into account for holistic risk assessment.

Any future ¹³⁷Cs release from nuclear accidents or nuclear explosions will add to the historical ¹³⁷Cs legacy over time and further aggravate the current contamination situation. According to the International Atomic Energy Agency, 56 nuclear power reactors are currently under construction across the world,⁵⁹ thus underscoring the role of nuclear power in the future global energy portfolio. With the intensifying war between Ukraine and Russia, much concern has been expressed about the terrible consequences of a nuclear war or a combat-triggered nuclear accident. Once released, radiocesium will remain in the environment for generations and impact food safety immediately and, as shown in our study, for decades. Any additional releases will cause further accumulation and mixing with older sources, making it necessary to understand the underlying mechanisms of the biogeochemical cycling of radiocesium. For example, the impact of soil properties on mixing of different radiocesium sources has not yet been understood sufficiently. Consequently, more efforts are still needed to better understand the sources, inventories, environmental fates, and ecological risks of radiocesium.

Having proven a powerful tool in complex radioecological questions, this study highlights the outstanding potential of 135 Cs/ 137 Cs for the distinction of present or future 137 Cs sources. Possible applications include other environmental 137 Cs repositories such as mushrooms, 60,61 honey, 44 or sediments. 62 Lastly, this study illustrates that strategic decisions to conduct atmospheric nuclear tests 60–80 years ago still impact remote natural environments, wildlife, and a human food source today. A similar, long-lasting consequence can be expected from Chornobyl- 137 Cs deposited in central Europe that will have a longer impact than the relatively short ecological half-lives of 137 Cs suggest.

ASSOCIATED CONTENT

Supporting Information

The Supporting Information is available free of charge at https://pubs.acs.org/doi/10.1021/acs.est.3c03565.

Photos of wild boars in study regions (part 1); "topdown method" for correcting gamma-ray self-attenuation (part 2); detailed procedure of $^{135}Cs/^{137}Cs$ analysis (part 3); cross-comparison of $^{135}Cs/^{137}Cs$ ratios in reference materials (part 4); detailed information on sampling and measured data about the ^{137}Cs activity concentration, $^{137}Cs/^{133}Cs$ ratio, and $^{135}Cs/^{137}Cs$ ratio (part 5); historical variation of ^{137}Cs activity in Bavarian wild boars (part 6); comparison of measured $^{135}Cs/^{137}Cs$ ratios (part 7); spatial distribution of the $^{135}Cs/^{137}Cs$ ratio in Bavarian wild boars (part 8); effects of wild boar characteristics on radiocesium dynamics (part 9); relationship between the ^{137}Cs activity concentration and ¹³⁵Cs/¹³⁷Cs ratio in each district (part 10); mixing model application (part 11); and comparison of the Chornobyl-¹³⁷Cs contribution with another method (part 12) (PDF)

AUTHOR INFORMATION

Corresponding Authors

- Bin Feng Institute of Inorganic Chemistry, Leibniz Universität Hannover, 30167 Hannover, Germany; TU Wien, Institute of Applied Synthetic Chemistry & TRIGA Center Atominstitut, 1060 Vienna, Austria; orcid.org/ 0000-0003-3585-7517; Email: binfjf@outlook.com
- Georg Steinhauser TU Wien, Institute of Applied Synthetic Chemistry & TRIGA Center Atominstitut, 1060 Vienna, Austria; ◎ orcid.org/0000-0002-6114-5890; Email: georg.steinhauser@tuwien.ac.at

Authors

- Felix Stäger Institute of Radioecology and Radiation Protection, Leibniz Universität Hannover, 30419 Hannover, Germany
- **Dorian Zok** Institute of Radioecology and Radiation Protection, Leibniz Universität Hannover, 30419 Hannover, Germany
- Anna-Katharina Schiller Institute of Radioecology and Radiation Protection, Leibniz Universität Hannover, 30419 Hannover, Germany

Complete contact information is available at: https://pubs.acs.org/10.1021/acs.est.3c03565

Notes

The authors declare no competing financial interest.

ACKNOWLEDGMENTS

The authors are indebted to Joachim Reddemann, the Bavarian Hunting Association (BJV), and the many Bavarian hunters who supported this study with samples and interesting discussions. We thank Dieter Swart for provision of the data used in Figures S3 and S4 and Martin Steiner from BfS for the ¹³⁷Cs inventory data for Bavaria. Financial support by the Bavarian Academy for Hunting and Nature is gratefully acknowledged. B.F. thanks the Alexander von Humboldt Foundation for a postdoctoral fellowship. Some graphics used in Figure 5 were designed by Freepik and provided by the Media Library of University of Maryland Center for Environmental Science, respectively.

REFERENCES

(1) Grossi, R. M. The safety of nuclear's future. Science 2021, 372, 1131.

(2) Xia, L.; Robock, A.; Scherrer, K.; Harrison, C. S.; Bodirsky, B. L.; Weindl, I.; Jägermeyr, J.; Bardeen, C. G.; Toon, O. B.; Heneghan, R. Global food insecurity and famine from reduced crop, marine fishery and livestock production due to climate disruption from nuclear war soot injection. *Nat. Food* **2022**, *3*, 586–596.

(3) Ray, D. K. Even a small nuclear war threatens food security. *Nat. Food* **2022**, *3*, 567–568.

(4) Travnikova, I. G.; Bruk, G. J.; Shutov, V. N.; Bazjukin, A. B.; Balonov, M. I.; Rahola, T.; Tillander, M. Contribution of different foodstuffs to the internal exposure of rural inhabitants in Russia after the Chernobyl accident. *Radiat. Prot. Dosim.* **2001**, *93*, 331–339.

(5) Harada, K. H.; Niisoe, T.; Imanaka, M.; Takahashi, T.; Amako, K.; Fujii, Y.; Kanameishi, M.; Ohse, K.; Nakai, Y.; Nishikawa, T.; Saito, Y.; Sakamoto, H.; Ueyama, K.; Hisaki, K.; Ohara, E.; Inoue, T.;

Yamamoto, K.; Matsuoka, Y.; Ohata, H.; Toshima, K.; Okada, A.; Sato, H.; Kuwamori, T.; Tani, H.; Suzuki, R.; Kashikura, M.; Nezu, M.; Miyachi, Y.; Arai, F.; Kuwamori, M.; Harada, S.; Ohmori, A.; Ishikawa, H.; Koizumi, A. Radiation dose rates now and in the future for residents neighboring restricted areas of the Fukushima Daiichi Nuclear Power Plant. *Proc. Natl. Acad. Sci. U.S.A.* **2014**, *111*, E914– E923.

pubs.acs.org/est

(6) Feng, B.; Onda, Y.; Wakiyama, Y.; Taniguchi, K.; Hashimoto, A.; Zhang, Y. Persistent impact of Fukushima decontamination on soil erosion and suspended sediment. *Nat. Sustain.* **2022**, *5*, 879–889.

(7) Merz, S.; Steinhauser, G.; Hamada, N. Anthropogenic radionuclides in Japanese food: environmental and legal implications. *Environ. Sci. Technol.* **2013**, *47*, 1248–1256.

(8) Wallner, G.; Uguz, H.; Kern, M.; Jirsa, F.; Hain, K. Retrospective determination of fallout radionuclides and ²³⁶U/²³⁸U, ²³³U/²³⁶U and ²⁴⁰Pu/²³⁹Pu atom ratios on air filters from Vienna and Salzburg, Austria. *J. Environ. Radioact.* **2022**, 255, 107030.

(9) Salbu, B. Actinides associated with particles. In *Radioactivity in the Environment*; Kudo, A., Ed.; Elsevier, 2001; Vol. 1, pp 121-138.

(10) Bu, W.; Ni, Y.; Steinhauser, G.; Zheng, W.; Zheng, J.; Furuta, N. The role of mass spectrometry in radioactive contamination assessment after the Fukushima nuclear accident. *J. Anal. At. Spectrom.* **2018**, 33, 519–546.

(11) Zok, D.; Blenke, T.; Reinhard, S.; Sprott, S.; Kegler, F.; Syrbe, L.; Querfeld, R.; Takagai, Y.; Drozdov, V.; Chyzhevskyi, I.; Kirieiev, S.; Schmidt, B.; Adlassnig, W.; Wallner, G.; Dubchak, S.; Steinhauser, G. Determination of characteristic vs anomalous ¹³⁵Cs/¹³⁷Cs isotopic ratios in radioactively contaminated environmental samples. *Environ. Sci. Technol.* **2021**, *55*, 4984–4991.

(12) Zheng, J.; Tagami, K.; Bu, W.; Uchida, S.; Watanabe, Y.; Kubota, Y.; Fuma, S.; Ihara, S. ¹³⁵Cs/¹³⁷Cs Isotopic Ratio as a New Tracer of Radiocesium Released from the Fukushima Nuclear Accident. *Environ. Sci. Technol.* **2014**, *48*, 5433–5438.

(13) Snow, M. S.; Snyder, D. C.; Mann, N. R.; White, B. M. Method for ultra-trace cesium isotope ratio measurements from environmental samples using thermal ionization mass spectrometry. *Int. J. Mass Spectrom.* **2015**, *381*–*382*, 17–24.

(14) Russell, B. C.; Croudace, I. W.; Warwick, P. E. Determination of ¹³⁵Cs and ¹³⁷Cs in environmental samples: A review. *Anal. Chim. Acta* **2015**, *890*, 7–20.

(15) Snow, M. S.; Snyder, D. C.; Delmore, J. E. Fukushima Daiichi reactor source term attribution using cesium isotope ratios from contaminated environmental samples. *Rapid Commun. Mass Spectrom.* **2016**, *30*, 523–532.

(16) Yang, G.; Tazoe, H.; Yamada, M. Rapid determination of ¹³⁵Cs and precise ¹³⁵Cs/¹³⁷Cs atomic ratio in environmental samples by single-column chromatography coupled to triple-quadrupole inductively coupled plasma-mass spectrometry. *Anal. Chim. Acta* **2016**, *908*, 177–184.

(17) Bu, W.; Tang, L.; Liu, X.; Wang, Z.; Fukuda, M.; Zheng, J.; Aono, T.; Hu, S.; Wang, X. Ultra-trace determination of ¹³⁵Cs/¹³⁷Cs isotopic ratio by thermal ionization mass spectrometry with application to Fukushima marine sediment samples. *J. Anal. At. Spectrom.* **2019**, *34*, 301–309.

(18) Zhu, L.; Hou, X.; Qiao, J. Determination of low-level ¹³⁵Cs and ¹³⁵Cs/¹³⁷Cs atomic ratios in large volume of seawater by chemical separation coupled with triple-quadrupole inductively coupled plasma mass spectrometry measurement for its oceanographic applications. *Talanta* **2021**, *226*, 122121.

(19) Zhu, L.; Hou, X.; Qiao, J. Determination of ¹³⁵Cs concentration and ¹³⁵Cs/¹³⁷Cs ratio in waste samples from nuclear decommissioning by chemical separation and ICP-MS/MS. *Talanta* 2021, 221, 121637.
(20) Semizhon, T.; Putyrskaya, V.; Zibold, G.; Klemt, E. Time-dependency of the ¹³⁷Cs contamination of wild boar from a region in Southern Germany in the years 1998 to 2008. *J. Environ. Radioact.*

2009, 100, 988–992. (21) Anderson, D.; Kaneko, S.; Harshman, A.; Okuda, K.; Takagi, T.; Chinn, S.; Beasley, J. C.; Nanba, K.; Ishiniwa, H.; Hinton, T. G. Radiocesium accumulation and germline mutations in chronically exposed wild boar from Fukushima, with radiation doses to human consumers of contaminated meat. *Environ. Pollut.* 2022, 306, 119359.

(22) Tagami, K.; Howard, B. J.; Uchida, S. The time-dependent transfer factor of radiocesium from soil to game animals in Japan after the Fukushima Dai-ichi nuclear accident. *Environ. Sci. Technol.* **2016**, *50*, 9424–9431.

(23) Pröhl, G.; Ehlken, S.; Fiedler, I.; Kirchner, G.; Klemt, E.; Zibold, G. Ecological half-lives of ⁹⁰Sr and ¹³⁷Cs in terrestrial and aquatic ecosystems. *J. Environ. Radioact.* **2006**, *91*, 41–72.

(24) Oloś, G.; Dołhańczuk-Śródka, A. Effective and environmental half-lives of radiocesium in game from Poland. *J. Environ. Radioact.* **2022**, *248*, 106870.

(25) Strebl, F.; Tataruch, F. Time trends (1986–2003) of radiocesium transfer to roe deer and wild boar in two Austrian forest regions. *J. Environ. Radioact.* **2007**, *98*, 137–152.

(26) Gulakov, A. V. Accumulation and distribution of ¹³⁷Cs and ⁹⁰Sr in the body of the wild boar (Sus scrofa) found on the territory with radioactive contamination. *J. Environ. Radioact.* **2014**, *127*, 171–175.

(27) Steiner, M.; Fielitz, U. Deer truffles – the dominant source of radiocaesium contamination of wild boar. *Radioprotection* **2009**, *44*, 585–588.

(28) Steinhauser, G.; Saey, P. R. J. ¹³⁷Cs in the meat of wild boars: a comparison of the impacts of Chernobyl and Fukushima. *J. Radioanal. Nucl. Chem.* **2016**, 307, 1801–1806.

(29) Benedicto, A.; Missana, T.; Fernández, A. M. Interlayer Collapse Affects on Cesium Adsorption Onto Illite. *Environ. Sci. Technol.* **2014**, *48*, 4909–4915.

(30) Berendes, O.; Steinhauser, G. Exemplifying the "wild boar paradox": dynamics of cesium-137 contaminations in wild boars in Germany and Japan. J. Radioanal. Nucl. Chem. 2022, 331, 5003-5012.
(31) Bunzl, K.; Kracke, W. Cumulative deposition of ¹³⁷Cs, ²³⁸Pu, ²³⁹⁺²⁴⁰Pu and ²⁴¹Am from global fallout in soils from forest, grassland

and arable land in Bavaria (FRG). J. Environ. Radioact. **1988**, 8, 1–14. (32) BGR. Excerpt of the Soil Map 1:200,000. 2023. https://www. b g r . b u n d . d e / E N / T h e m e n / B o d e n / P r o j e k t e / Informationsgrundlagen_laufend/BUEK200/Ausschnitt_Emden_en.

html;jsessionid=988F1FD9F495B648E92979EC699E2130.1_ cid284?nn=1548376 (accessed July 2023). (33) Jagercikova, M.; Cornu, S.; Le Bas, C.; Evrard, O. Vertical

(33) Jagercikova, M.; Cornu, S.; Le Bas, C.; Evrard, O. Vertical distributions of ¹³⁷Cs in soils: a meta-analysis. *J. Soils Sediments* **2015**, *15*, 81–95.

(34) Kreklow, J.; Tetzlaff, B.; Kuhnt, G.; Burkhard, B. A rainfall data intercomparison dataset of RADKLIM, RADOLAN, and rain gauge data for Germany. *Data* **2019**, *4*, 118.

(35) Tanoi, K.; Uchida, K.; Doi, C.; Nihei, N.; Hirose, A.; Kobayashi, N. I.; Sugita, R.; Nobori, T.; Nakanishi, T. M.; Kanno, M.; Wakabayashi, I.; Ogawa, M.; Tao, Y. Investigation of radiocesium distribution in organs of wild boar grown in litate, Fukushima after the Fukushima Daiichi nuclear power plant accident. *J. Radioanal. Nucl. Chem.* **2015**, 307, 741–746.

(36) Dunne, J. A.; Richards, D. A.; Chen, H.-W. Procedures for precise measurements of $^{135}Cs/^{137}Cs$ atom ratios in environmental samples at extreme dynamic ranges and ultra-trace levels by thermal ionization mass spectrometry. *Talanta* **2017**, *174*, 347–356.

(37) Zhu, L.; Hou, X.; Qiao, J. Determination of ultralow level ¹³⁵Cs and ¹³⁵Cs/¹³⁷Cs ratio in environmental samples by chemical separation and triple quadrupole ICP-MS. *Anal. Chem.* **2020**, *92*, 7884–7892.

(38) Snow, M. S.; Snyder, D. C. ¹³⁵Cs/¹³⁷Cs isotopic composition of environmental samples across Europe: Environmental transport and source term emission applications. *J. Environ. Radioact.* **2016**, *151*, 258–263.

(39) Zheng, J.; Cao, L.; Tagami, K.; Uchida, S. Triple-quadrupole inductively coupled plasma-mass spectrometry with a high-efficiency sample introduction system for ultratrace determination of ¹³⁵Cs and ¹³⁷Cs in environmental samples at femtogram levels. *Anal. Chem.* **2016**, *88*, 8772–8779.

(40) Masson, O.; Baeza, A.; Bieringer, J.; Brudecki, K.; Bucci, S.; Cappai, M.; Carvalho, F. P.; Connan, O.; Cosma, C.; Dalheimer, A.;

Didier, D.; Depuydt, G.; De Geer, L. E.; De Vismes, A.; Gini, L.; Groppi, F.; Gudnason, K.; Gurriaran, R.; Hainz, D.; Halldorsson, O.; Hammond, D.; Hanley, O.; Holey, K.; Homoki, Z.; Ioannidou, A.; Isajenko, K.; Jankovic, M.; Katzlberger, C.; Kettunen, M.; Kierepko, R.; Kontro, R.; Kwakman, P. J. M.; Lecomte, M.; Leon Vintro, L.; Leppanen, A. P.; Lind, B.; Lujaniene, G.; McGinnity, P.; Mahon, C. M.; Mala, H.; Manenti, S.; Manolopoulou, M.; Mattila, A.; Mauring, A.; Mietelski, J. W.; Moller, B.; Nielsen, S. P.; Nikolic, J.; Overwater, R. M. W.; Palsson, S. E.; Papastefanou, C.; Penev, I.; Pham, M. K.; Povinec, P. P.; Rameback, H.; Reis, M. C.; Ringer, W.; Rodriguez, A.; Rulik, P.; Saey, P. R. J.; Samsonov, V.; Schlosser, C.; Sgorbati, G.; Silobritiene, B. V.; Soderstrom, C.; Sogni, R.; Solier, L.; Sonck, M.; Steinhauser, G.; Steinkopff, T.; Steinmann, P.; Stoulos, S.; Sykora, I.; Todorovic, D.; Tooloutalaie, N.; Tositti, L.; Tschiersch, J.; Ugron, A.; Vagena, E.; Vargas, A.; Wershofen, H.; Zhukova, O. Tracking of airborne radionuclides from the damaged Fukushima Dai-Ichi nuclear reactors by European networks. Environ. Sci. Technol. 2011, 45, 7670-7677.

(41) Masson, O.; Romanenko, O.; Saunier, O.; Kirieiev, S.; Protsak, V.; Laptev, G.; Voitsekhovych, O.; Durand, V.; Coppin, F.; Steinhauser, G.; de Vismes Ott, A.; Renaud, P.; Didier, D.; Boulet, B.; Morin, M.; Hýža, M.; Camps, J.; Belyaeva, O.; Dalheimer, A.; Eleftheriadis, K.; Gascó-Leonarte, C.; Ioannidou, A.; Isajenko, K.; Karhunen, T.; Kastlander, J.; Katzlberger, C.; Kierepko, R.; Knetsch, G.-J.; Kónyi, J. K.; Mietelski, J. W.; Mirsch, M.; Møller, B.; Nikolić, J. K.; Povinec, P. P.; Rusconi, R.; Samsonov, V.; Sýkora, I.; Simion, E.; Steinmann, P.; Stoulos, S.; Suarez-Navarro, J. A.; Wershofen, H.; Zapata-García, D.; Zorko, B. Europe-wide atmospheric radionuclide dispersion by unprecedented wildfires in the Chernobyl exclusion zone, April 2020. *Environ. Sci. Technol.* **2021**, *55*, 13834–13848.

(42) Foucher, A.; Tassano, M.; Chaboche, P.-A.; Chalar, G.; Cabrera, M.; Gonzalez, J.; Cabral, P.; Simon, A.-C.; Agelou, M.; Ramon, R.; Tiecher, T.; Evrard, O. Inexorable land degradation due to agriculture expansion in South American Pampa. *Nat. Sustain.* **2023**, *6*, 662–670.

(43) Bossew, P.; Falkner, T.; Henrich, E.; Kienzl, K. Cäsiumbelastung der Böden Österreichs (in German); Umweltbundesamt, 1995.

(44) Kaste, J. M.; Volante, P.; Elmore, A. J. Bomb ¹³⁷Cs in modern honey reveals a regional soil control on pollutant cycling by plants. *Nat. Commun.* **2021**, *12*, 1937.

(45) Saito, R.; Kumada, R.; Inami, K.; Kanda, K.; Kabeya, M.; Tamaoki, M.; Nemoto, Y. Monitoring of radioactive cesium in wild boars captured inside the difficult-to-return zone in Fukushima Prefecture over a 5-year period. *Sci. Rep.* **2022**, *12*, 5667.

(46) Rosenberg, B. L.; Ball, J. E.; Shozugawa, K.; Korschinek, G.; Hori, M.; Nanba, K.; Johnson, T. E.; Brandl, A.; Steinhauser, G. Radionuclide pollution inside the Fukushima Daiichi exclusion zone, part 1: Depth profiles of radiocesium and strontium-90 in soil. *Appl. Geochem.* **2017**, *85*, 201–208.

(47) Takahashi, J.; Tamura, K.; Suda, T.; Matsumura, R.; Onda, Y. Vertical distribution and temporal changes of 137Cs in soil profiles under various land uses after the Fukushima Dai-ichi Nuclear Power Plant accident. *J. Environ. Radioact.* **2015**, *139*, 351–361.

(48) Onda, Y.; Taniguchi, K.; Yoshimura, K.; Kato, H.; Takahashi, J.; Wakiyama, Y.; Coppin, F.; Smith, H. Radionuclides from the Fukushima Daiichi Nuclear Power Plant in terrestrial systems. *Nat. Rev. Earth Environ.* **2020**, *1*, 644–660.

(49) Meusburger, K.; Evrard, O.; Alewell, C.; Borrelli, P.; Cinelli, G.; Ketterer, M.; Mabit, L.; Panagos, P.; van Oost, K.; Ballabio, C. Plutonium aided reconstruction of caesium atmospheric fallout in European topsoils. *Sci. Rep.* **2020**, *10*, 11858.

(50) Snyder, D. C.; Delmore, J. E.; Tranter, T.; Mann, N. R.; Abbott, M. L.; Olson, J. E. Radioactive cesium isotope ratios as a tool for determining dispersal and re-dispersal mechanisms downwind from the Nevada Nuclear Security Site. *J. Environ. Radioact.* **2012**, *110*, 46–52.

(51) Taylor, V. F.; Evans, R. D.; Cornett, R. J. Preliminary evaluation of $^{135}Cs/^{137}Cs$ as a forensic tool for identifying source of radioactive contamination. *J. Environ. Radioact.* **2008**, *99*, 109–118.

(52) Zhu, L.; Xu, C.; Hou, X.; Qiao, J.; Zhao, Y.; Liu, G. Determination of ultratrace level ¹³⁵Cs and ¹³⁵Cs/¹³⁷Cs ratio in small volume seawater by chemical separation and thermal ionization mass spectrometry. *Anal. Chem.* **2020**, *92*, 6709–6718.

(53) Snow, M. S.; Snyder, D. C.; Clark, S. B.; Kelley, M.; Delmore, J. E. ¹³⁷Cs activities and ¹³⁵Cs/¹³⁷Cs isotopic ratios from soils at Idaho National Laboratory: A case study for contaminant source attribution in the vicinity of nuclear facilities. *Environ. Sci. Technol.* **2015**, *49*, 2741–2748.

(54) Schönfeld, T.; Liebscher, K.; Karl, F.; Friedmann, C. Radioactive fission products in lungs. *Nature* **1960**, *185*, 192–193.

(55) Jagercikova, M.; Evrard, O.; Balesdent, J.; Lefèvre, I.; Cornu, S. Modeling the migration of fallout radionuclides to quantify the contemporary transfer of fine particles in Luvisol profiles under different land uses and farming practices. *Soil Tillage Res.* **2014**, *140*, 82–97.

(56) UNSCEAR. Sources and Effects of Ionizing Radiation (Annex D); United Nations, 2008.

(57) Alvarado, J. A. C.; Steinmann, P.; Estier, S.; Bochud, F.; Haldimann, M.; Froidevaux, P. Anthropogenic radionuclides in atmospheric air over Switzerland during the last few decades. *Nat. Commun.* **2014**, *5*, 3030.

(58) Prand-Stritzko, B.; Steinhauser, G. Characteristics of radiocesium contaminations in mushrooms after the Fukushima nuclear accident: evaluation of the food monitoring data from March 2011 to March 2016. *Environ. Sci. Pollut. Res.* **2018**, *25*, 2409–2416.

(59) IAEA. Power Reactor Information System (PRIS). 2023. https://pris.iaea.org/pris/ (accessed June 2023).

(60) Guillén, J.; Baeza, A. Radioactivity in mushrooms: A health hazard? *Food Chem.* 2014, 154, 14-25.

(61) Falandysz, J.; Borovička, J. Macro and trace mineral constituents and radionuclides in mushrooms: health benefits and risks. *Appl. Microbiol. Biotechnol.* **2013**, *97*, 477–501.

(62) Magre, A.; Boulet, B.; Isnard, H.; Mialle, S.; Evrard, O.; Pourcelot, L. Innovative ICP-MS/MS Method To Determine the ¹³⁵Cs/¹³⁷Cs Ratio in Low Activity Environmental Samples. *Anal. Chem.* **2023**, *95*, 6923–6930.